JDK MCREATOR BLOKBENCH

Minecraft Mod Development

JDK - The Java Development Kit distributed for free by Oracle Corporation is a Java application development kit that includes the Java Compiler (javac), standard Java class libraries, examples, documentation, various utilities and the Java Executive System (JRE).

- 1. The JDK can be downloaded from the official Oracle website.
- 2. Download the executable file (executable files are marked with checkmarks):



Installation Instructions JDK MCREATOR BLOKBENCH

Minecraft Mod Development

Linux macOS Windows			
Product/file description	File size	Download	
x64 Compressed Archive	179.13 MB	https://download.oracle.com/java/19/latest/jdk-19_windows-x64_bin.zip (sha256)	
x64 Installer	158.91 MB	https://download.oracle.com/java/19/latest/jdk-19_windows-x64_bin.exe (sha256)	
x64 MSI Installer	157.76 MB	https://download.oracle.com/java/19/latest/jdk-19_windows-x64_bin.msi (sha256)	

Linux macOS Windows		
Product/file description	File size	Download
Arm 64 Compressed Archive	175.67 MB	https://download.oracle.com/java/19/latest/jdk-19_macos-aarch64_bin.tar.gz (sha256)
Arm 64 DMG Installer	175.07 MB	https://download.oracle.com/java/19/latest/jdk-19_macos-aarch64_bin.dmg (sha256)
x64 Compressed Archive	177.54 MB	https://download.oracle.com/java/19/latest/jdk-19_macos-x64_bin.tar.gz (sha256)
x64 DMG Installer	176.92 MB	https://download.oracle.com/java/19/latest/jdk-19_macos-x64_bin.dmg (sha256)

Linux macOS Windows		
Product/file description	File size	Download
Arm 64 Compressed Archive	179.90 MB	https://download.oracle.com/java/19/latest/jdk-19_linux-aarch64_bin.tar.gz (sha256)
Arm 64 RPM Package	159.99 MB	https://download.oracle.com/java/19/latest/jdk-19_linux-aarch64_bin.rpm (sha256)
x64 Compressed Archive	181.11 MB	https://download.oracle.com/java/19/latest/jdk-19_linux-x64_bin.tar.gz (sha256)
x64 Debian Package	154.77 MB	https://download.oracle.com/java/19/latest/jdk-19_linux-x64_bin.deb (sha256)
x64 RPM Package	161.63 MB	https://download.oracle.com/java/19/latest/jdk-19_linux-x64_bin.rpm (sha256)





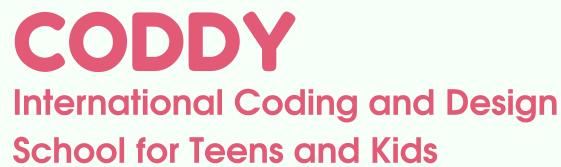
Installation Instructions JDK MCREATOR BLOKBENCH



3. Next, install MCreator - software for creating modifications version 2021.3

MCreator Download <u>link</u>

MCreator 2021.3 for Windows For Minecraft Forge 1.16.5/1.17.1, Data Packs 1.17.x/1.16.x, and Bedrock Edition 1.17.x	
EXE installer	64 bit exe
ZIP archive	64 bit z⊯
By downloading of MCreator, you agree with our terms of use.	
MCreator 2021.3 for Mac For Minecraft Forge 1.16.5/1.17.1, Data Packs 1.17.x/1.16.x, and Bedrock Edition 1.17.x	
DMG image	64 bit ows
By downloading MCrestor, you agree with our terms of use.	
MCreator 2021.3 for Linux For Minecraft Forge 1.16.5/1.17.1, Data Packs 1.17.x/1.16.x, and Bedrock Edition 1.17.x	
TAR archive	64 bit TAR
By downloading MCreator, you agree with our terms of use.	



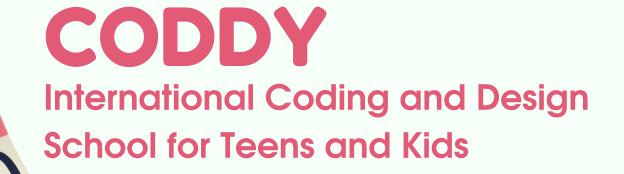


Installation Instructions JDK MCREATOR BLOKBENCH

Minecraft Mod Development

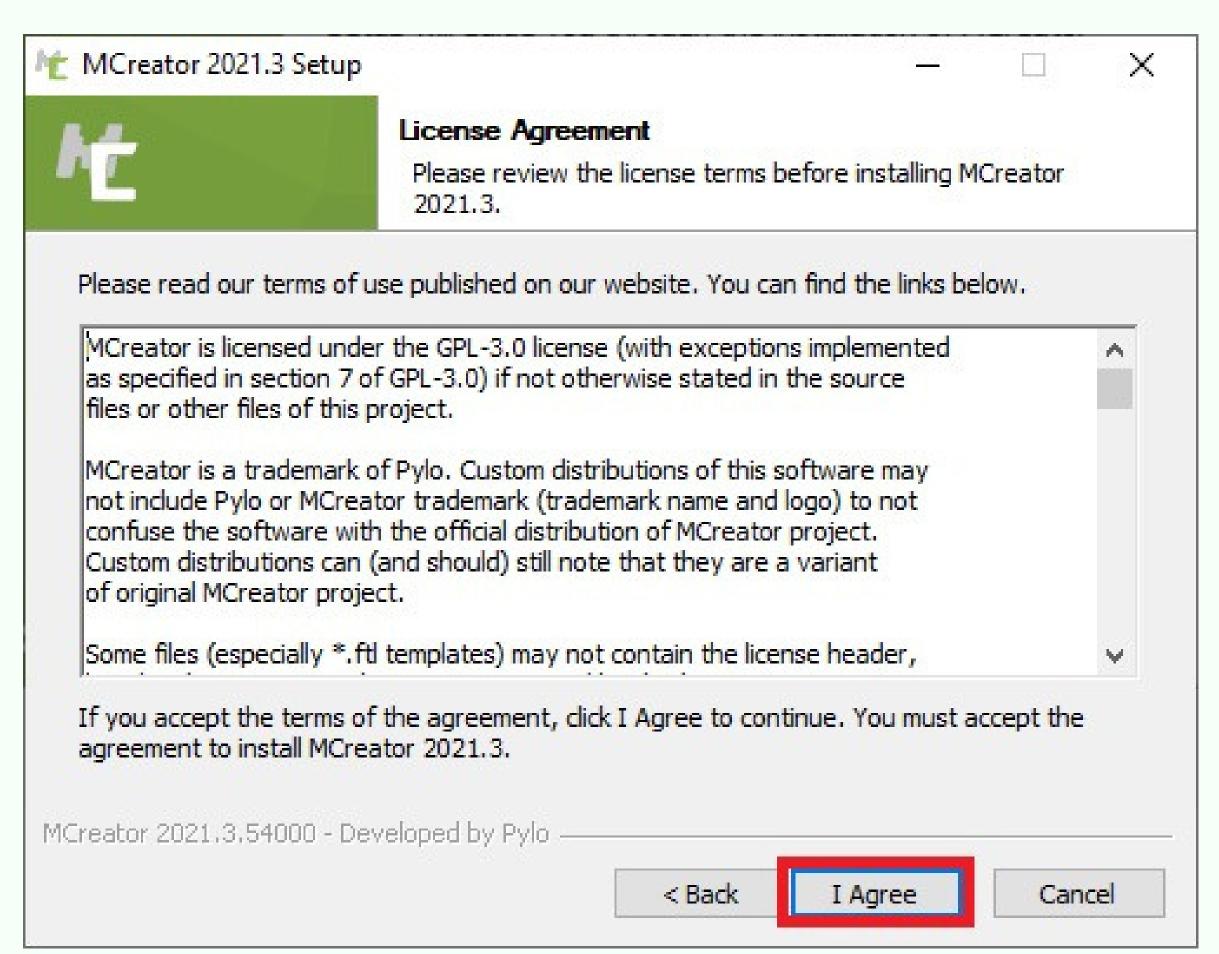
Standard MCreator Installation:





JDK MCREATOR BLOKBENCH

Minecraft Mod Development

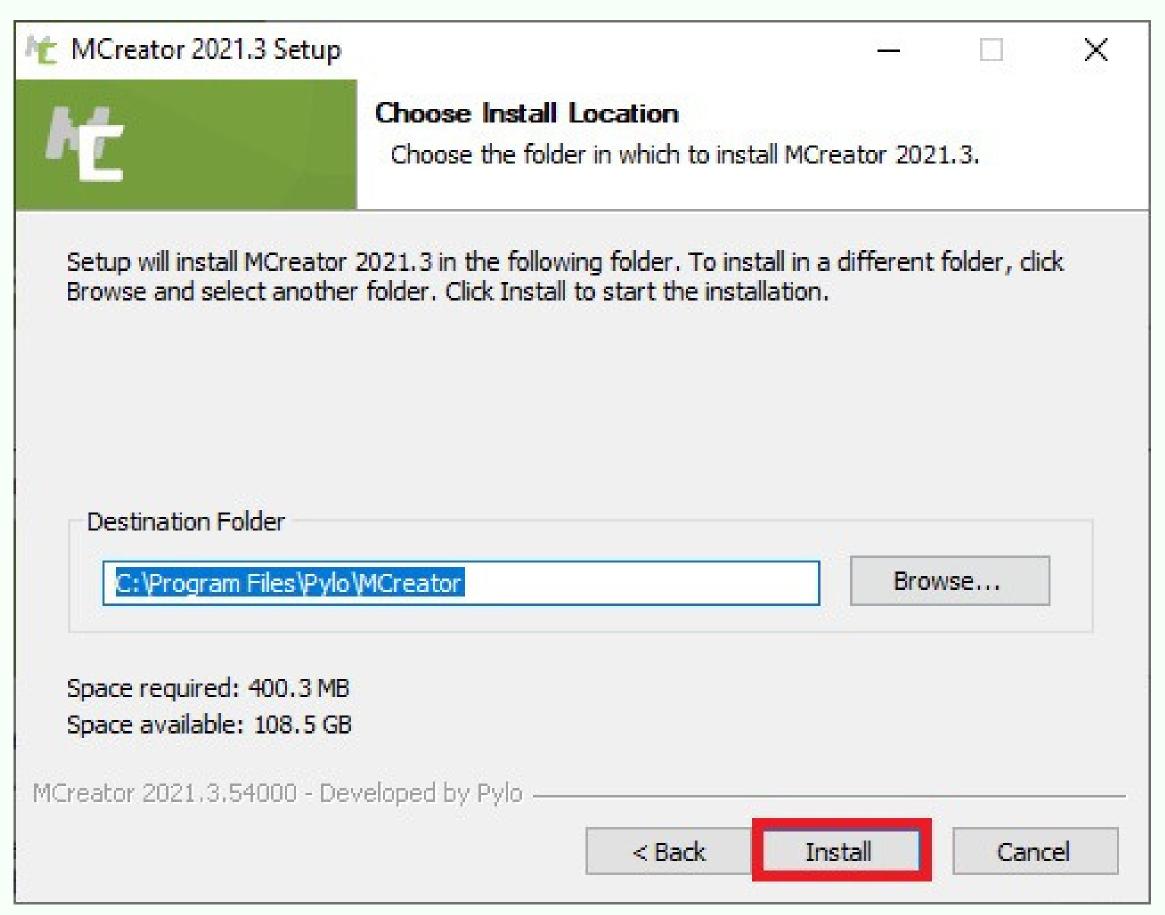


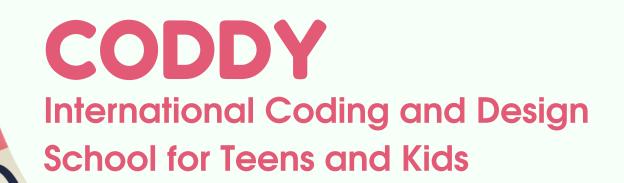




JDK MCREATOR BLOKBENCH

Minecraft Mod Development



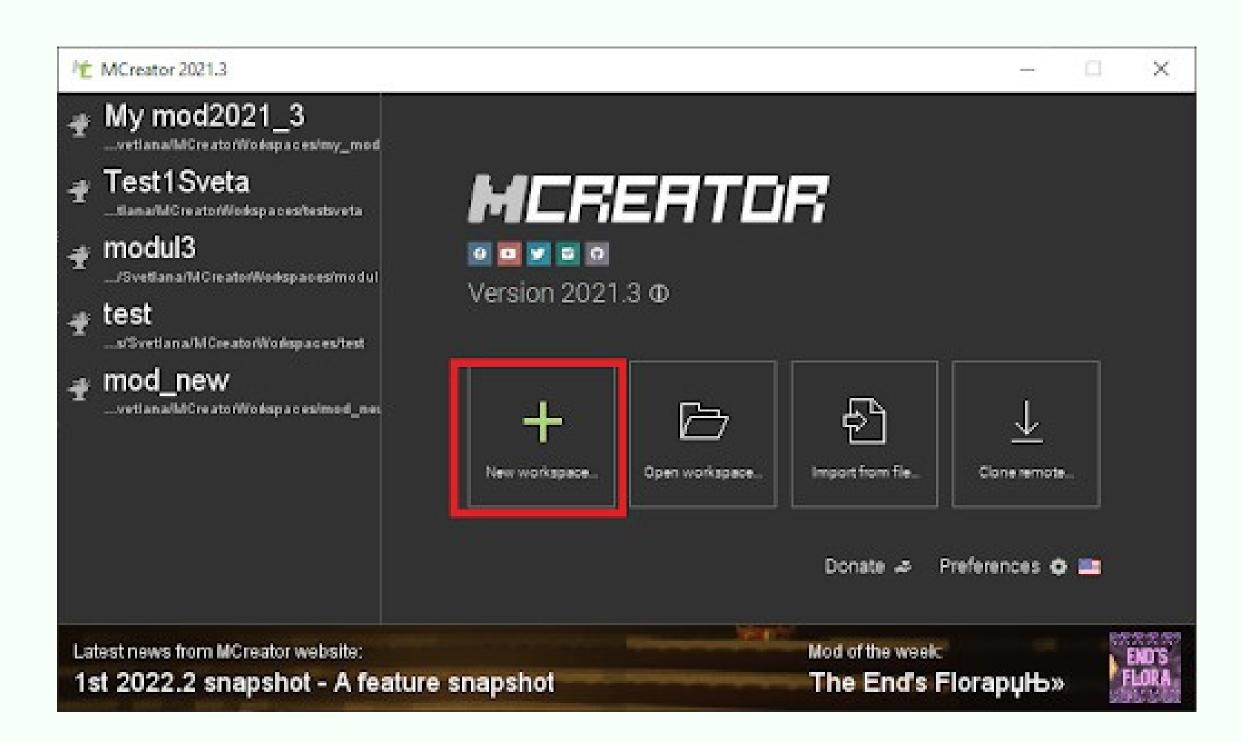






Minecraft Mod Development

4. Create New Workspace Open MCreator:



Click + and create New Workspace



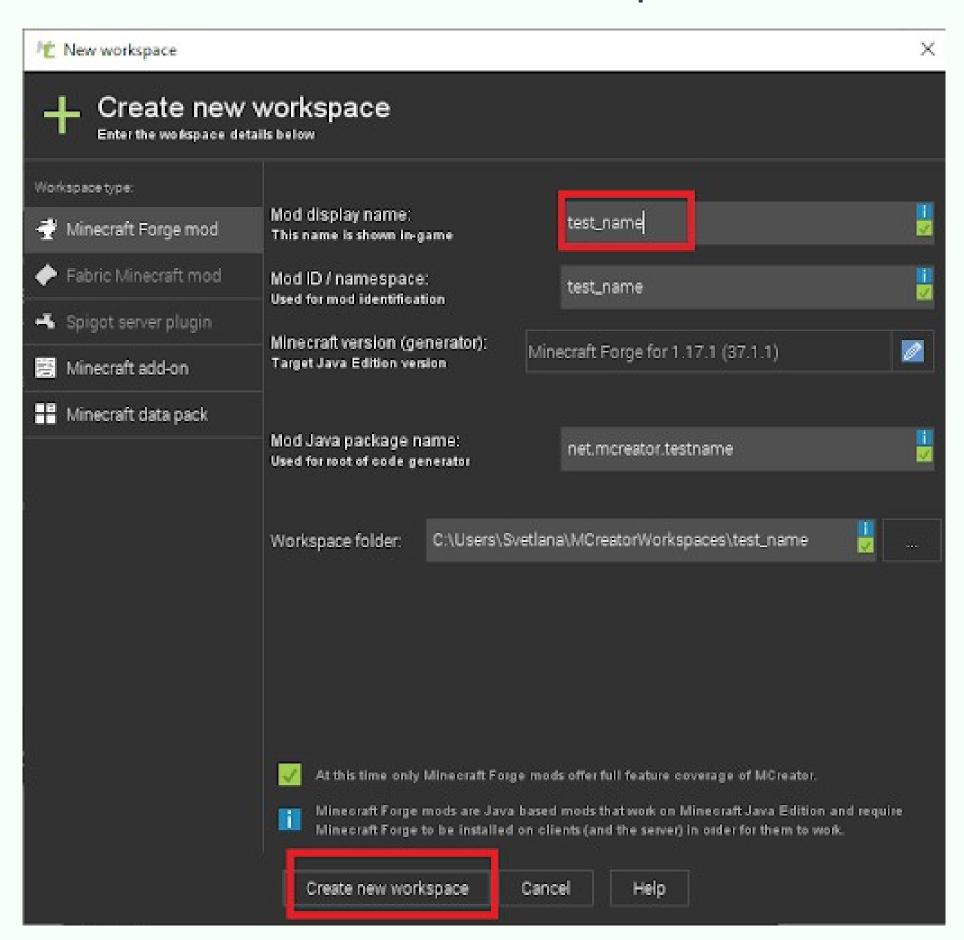




Installation Instructions JDK MCREATOR BLOKBENCH

Minecraft Mod Development

Give the Workspace a name and click Create New Workspace:

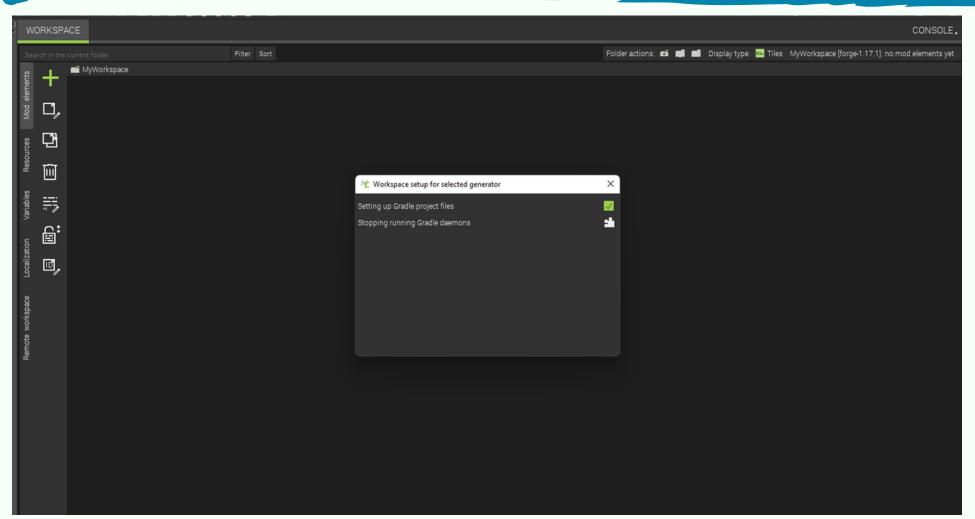




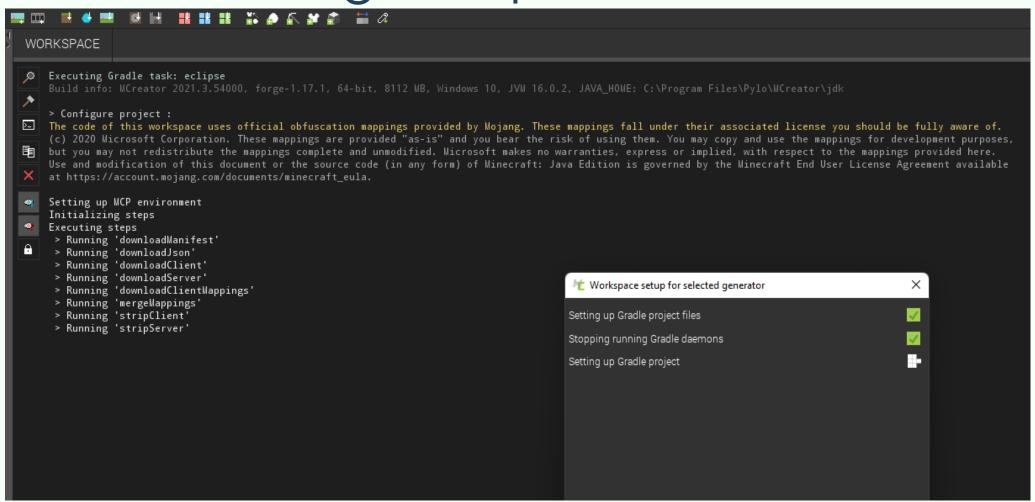








The console will inform you about loading components



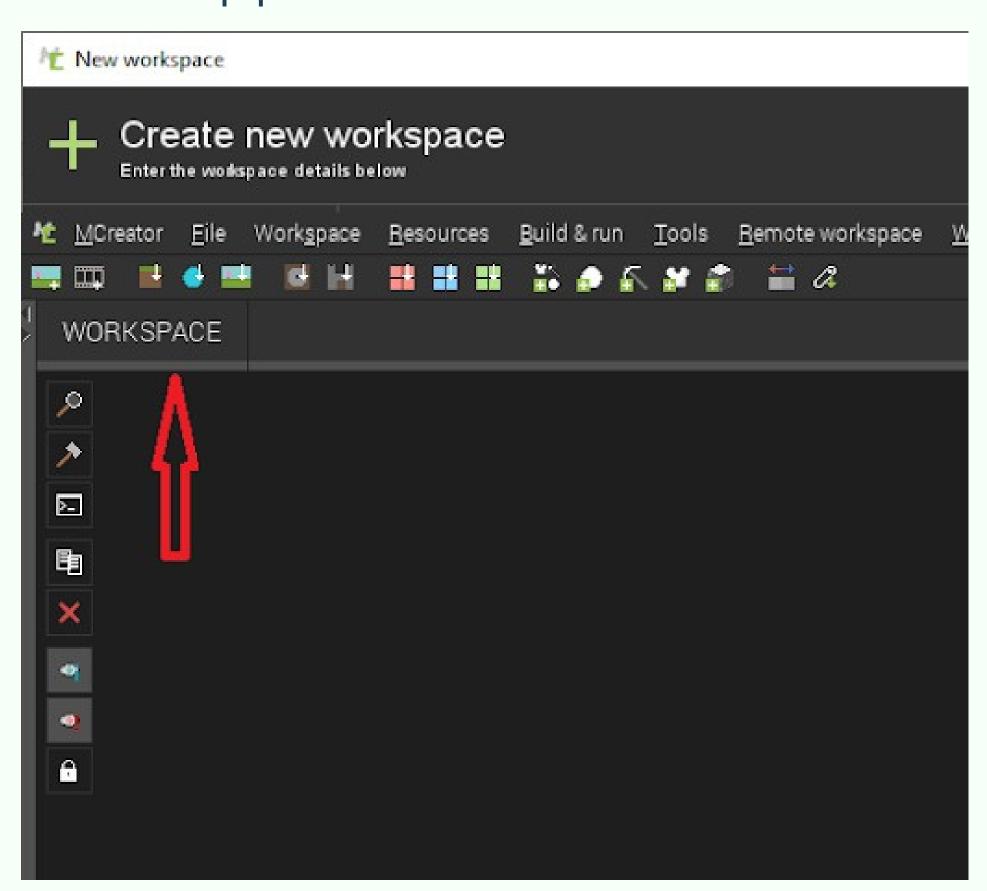




JDK MCREATOR BLOKBENCH



Move to Workspace Tab in the upper left corner:



Done! The workspace is ready!





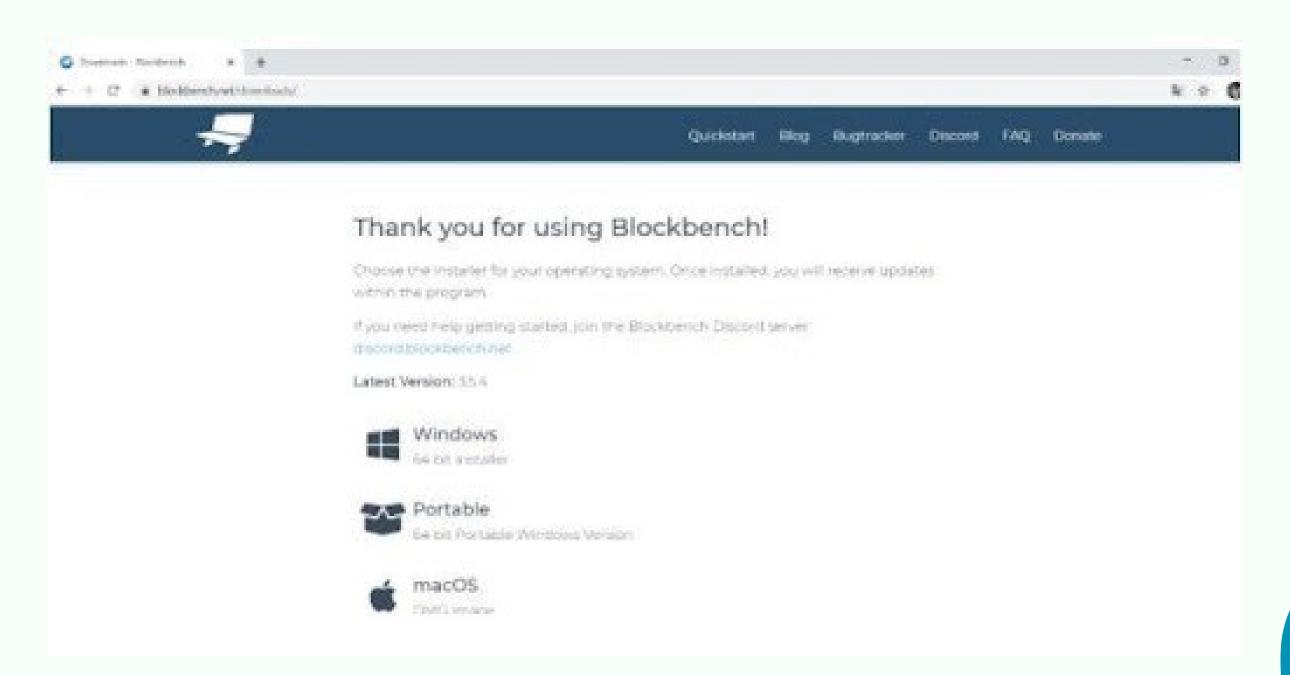


JDK MCREATOR BLOKBENCH



5. Install BlockBench - the application for 3D mogeling.

BlockBench download link



Hurray! You can start working in BlockBench!



